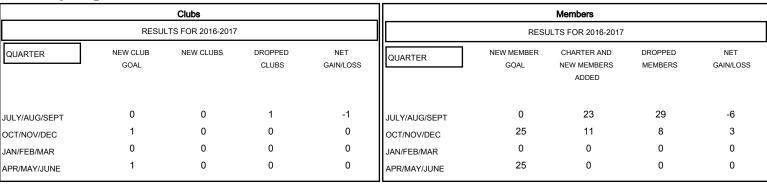


MONTHLY MEMBERSHIP PROGRESS REPORT

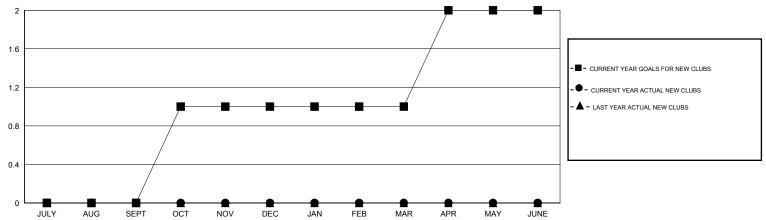
District 39 W

Results as of: 10/31/2016

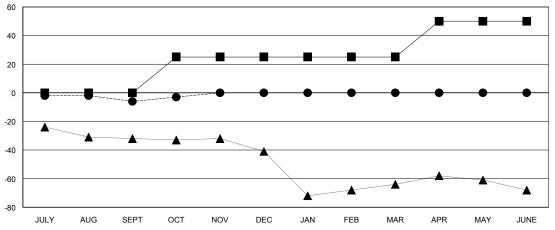
GMT: Gary Wong LOCATION IDAHO GMT CA 1



GOALS AND ACTUAL NEW CLUBS CUMULATIVE



GOALS AND ACTUAL MEMBERS CUMULATIVE



-	CURRENT YEAR GOALS FOR NEW
EMD	EDC

- CURRENT YEAR ACTUAL MEMBERS

- ▲ - LAST YEAR ACTUAL MEMBERS

DROPPED CLUBS: 1		13 CLUBS OF 41 ADDED 1 OR MORE NEW MEMBERS	GENDER DISTRIBUTION MALE 707 (65.10%) FEMALE 379 (34.90%)		
DROPPED MEMBERS			FEWALE	070 (04.0070)	
DECEASED CLUB CANCELLED	2 0	CLICK HERE FOR HEALTH ASSESSMENT DATA	FAMILY UNIT MEMBERS	8	240
OTHER 35		ASSESSMENT DATA	HEAD OF HOUSEHOLD		119
TOTAL	37		NON-HEAD OF HOUSEHOLD		121